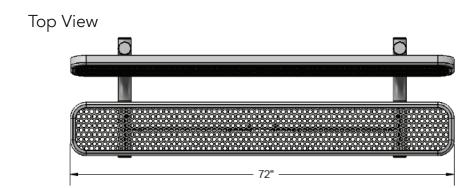
Everest Series 6-Ft. Park Bench with Back

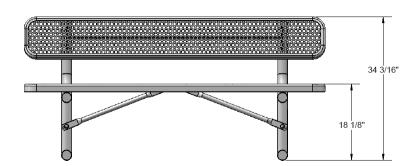
Specifications- Perforated Portable



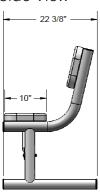
Jacksonville, FL 32240



Front View



Side View



Product Highlights:

| Seats & Back: | 11 gauge die formed angle frame 1" x 1-7/8" with 3" radius corners. Seat and back plates are fabricated from a 12ga plate. Holes are precision punched at 3/4" diameter. 10 gauge x 1-1/2" flat bar center and mounting bracket understructure. Electrically MIG welded. |
|----------------|---------------------------------------------------------------------------------------------------------------------------------------------------------------------------------------------------------------------------------------------------------------------------------------------------------------------------------------------------------------------------------------------|
| Coating: | Oven fused functionalized polyethylene copolymer-based thermoplastic. Fluidized bed coating application with superior mechanical performance, impact resistance and UV-stability. |
| Frame: | 2-3/8" O.D. x 12 gauge pre-galvanized structural steel tubing. Seat/back support is bent over a mandrel through the bend radius producing a wrinkle free bend. Tube ends are pre-galvanized steel capped. Seat mounting points are 7 gauge x 1-1/2" die stamped steel flat bar. Cross braces are 1.029 O.D. x 15 gauge pre-galvanized structural steel tubing. All electrically MIG welded. |
| Frame Coating: | Electrostatic powder coated application oven cured. |
| Hardware: | All stainless steel hardware fasteners. |
| Dimensions: | 6' bench portable with back. Seats and back 10" wide x 72" long. Seat height is 18", seat back height is 34-1/4". Total depth of seat with back is 22-1/4" |